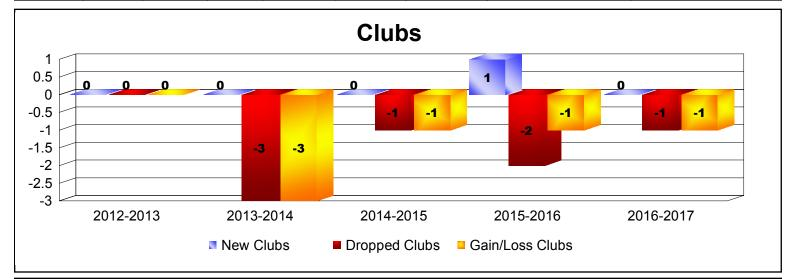
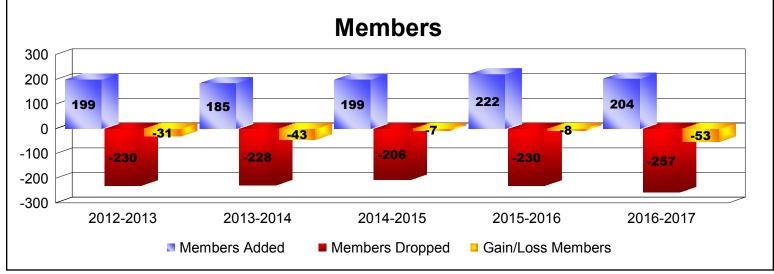
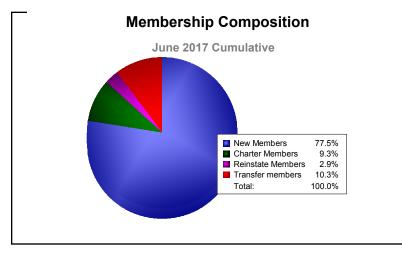
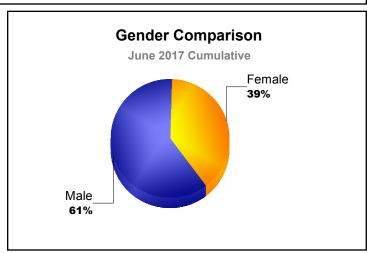
District 201Q4 As of June 2017 Cumulative

Year	New Clubs	Dropped Clubs	Gain/ Loss Clubs	New Members	Charter Members	Reinstate Members	Transfer Members	Total Member Added	Total Members Dropped	Gain/ Loss Members
2012-2013	0	0	0	179	1	5	14	199	-230	-31
2013-2014	0	-3	-3	146	0	14	25	185	-228	-43
2014-2015	0	-1	-1	177	2	7	13	199	-206	-7
2015-2016	1	-2	-1	164	30	7	21	222	-230	-8
2016-2017	0	-1	-1	158	19	6	21	204	-257	-53
Average	0	-1	-1	165	10	8	19	202	-230	-28









MBR0065 Page 1 of 1 7/21/2017 12:49:56PM